



# INLINE

3000 SERIES 800 IN-COUNTER/CURVED REFRIGERATED

RANGE	INLINE 3000 SERIES			
TEMPERATURE	REFRIGERATED			
MODEL	IN-3C08-CU-FF-IC IN-3C08-CU-SD-IC			
FRONT	CURVED/ FIXED FRONT	CURVED/ SLIDING DOORS		
INSTALLATION	IN-COUNTER			
REFRIGERATION	INTEGRAL, R513A			
HEIGHT	1161mm			
WIDTH	803mm			
DEPTH	663mm			

## **FEATURES**

- 😋 🛛 High energy efficiency: 0.36 kWh per hour (average)
- 0 Maintains an average of +2°C - +4°C core product temperature at Climate Class 3 25°C/60%RH with up to 60 door openings per hour
- Smart display with double-glazed glass encased in brushed stainless steel frame

#### Fixed Front or Sliding Doors Refrigerated Display

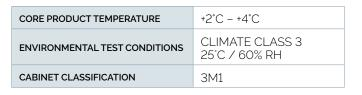
- Three tiltable, height-adjustable stainless steel shelves and base are full cabinet width to support maximum display capacity
- 50,000 hour LED lighting system at 2758 lumens per metre in cabinet top
- Unique shelf mounted ticket strip front and rear: 30mm
- Extrusion at the top of the cabinet front only is fitted with a stainless steel panel that can be replaced with a branded insert

#### **Operational Excellence**

- Sliding doors (staff side) and fixed front or sliding doors options (customer side)
- High internal humidity maintains and extends shelf life
- 🔇 Constructed from stainless and mild steel with fully double-glazed, toughened safety glass for maximum energy efficiency, climate control and durability
- FPG Freeflow air ventilation at rear eliminates the need for front ventilation panels

R

Designed to be installed into joinery



#### ENERGY EFFICIENCY

NZ & AU For Star Rating, please visit reg.energyrating.gov.au/comparator



Showing : Inline 3000 Series refrigerated 800mm curved in-counter fixed front with integral refrigeration

## **OPTIONS & ACCESSORIES**

- Remote refrigeration with TX, EPR or Solenoid valves for connection
- Shelf trays: Toughened safety glass or mild steel. Colour and woodprint options available for steel shelf trays
- 50,000 hour LED lighting to shelves
- Angled base insert

- Branded decals/insert
- Rear door or end glass mirror application
- Auto Condensate Removal (ACR)
- Forward-facing controls .
- Thermal divider panels
- · Custom joinery solution





Please contact FPG to discuss your requirements for meeting country-specific standards.





# INLINE

3000 SERIES 800 IN-COUNTER/CURVED REFRIGERATED

#### **REFRIGERATION DATA**

MODEL	CORE PRODUCT TEMPERATURE	ENVIRONMENTAL TEST CONDITIONS	REFRIGERATION	REFRIGERANT	CONDENSATE REMOVAL
IN-3C08-CU-XX-IC	+2°C - +4°C	Climate Class 3 - 25°C / 60% RH	Integral	R513A	Manual/ACR <sup>1</sup>
<sup>1</sup> Option.				·	

### ELECTRICAL DATA

MODEL	VOLTAGE	PHASE	CURRENT	E24H	E24H kWh per hour IP	kWh per hour IP	IP MA		INS	LED LIGHTING		
MODEL	VOLIAGE	PHASE	CORRENT	(kWh)	(average)	RATING	CONNECTION	CONNECTION PLUG <sup>2</sup>	HOURS	LUMENS	COLOUR	
IN-3C08-CU-XX-IC	220.240.1/	Circula	2.8 A	8.69	0.36	IP 20 3 n	3 metre, 3 core cable	10 amp, 3 pin plug	50,000	2758 per metre	Natural	
ACR (Option)	220-240 V	Single	1.7 A	9.60	0.40							
Please advise country to change plug specification.												

### CAPACITY, ACCESS & CONSTRUCTION

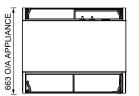
MODEL	DISPLAY AREA	LEVELS	ACCESS FRONT	ACCESS REAR	DOOR OPENINGS (a) +2°C - +4°C	CHASSIS CONSTRUCTION
IN-3C08-CU-FF-IC	0.9 m <sup>2</sup>	3 Shelves + Base	Fixed front	Sliding doors	60 per hour	Stainless 304 and mild steel
IN-3C08-CU-SD-IC	0.9 m <sup>2</sup>	3 Shelves + Base	Sliding doors	Sliding doors	60 per hour	Stainless 304 and mild steel

#### DIMENSIONS

MODEL	H x W x D mm (Uncrated)	MASS (Uncrated)			
IN-3C08-CU-XX-IC	1161 × 803 × 663	80 kg			
Crated weights and dimensions vary. Please contact us for information on your shipment.					

#### Installation note;

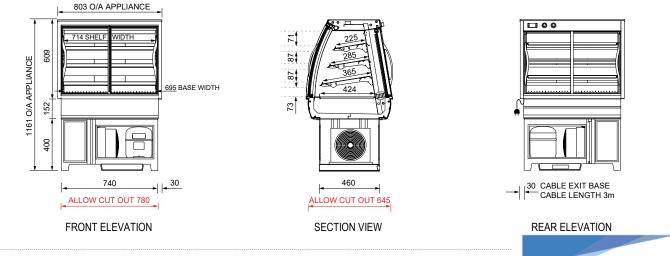
Model cutout dimensions: IN-3CO8-CU-XX-IC models require 780 x 645mm benchtop cutout (see product manual for installation guide). When installing this cabinet next to an adjacent Inline 3000 Series refrigerated, controlled ambient or ambient cabinet, please install an Inline 3000 Series thermal divider panel (accessory) between them. UNOBSTRUCTED AIRFLOW MUST BE MAINTAINED TO ENSURE UNIT PERFORMANCE AND MAINTAIN WARRANTY.



PLAN VIEW



PLAN VIEW FREEFLOW AIR TECHNOLOGY



More information including technical data and installation guidelines is available from the Product Manual published on our website. In line with our policy to continually develop, improve and support our products, Future Products Group Ltd reserves the right to change specifications and design without notice.

#### WA DEALER PRACTICAL PRODUCTS PTY LTD

PH: 08 9302 1299 51 Paramount Dr Wangara WA 6065 sales@practicalproducts.com.au www.practicalproducts.com.au