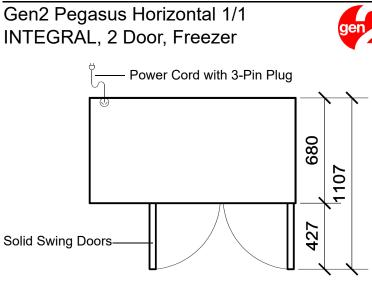
## specifications



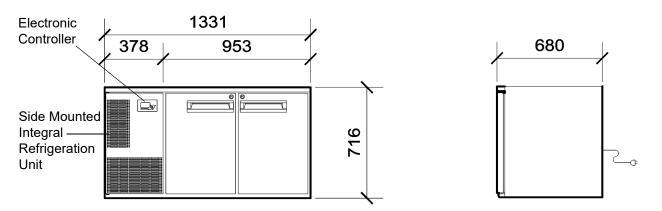


## PG250HF-2



CABINET DIMENSIONS		
	External	Internal
Height	716mm*	570mm
Width	1331mm	833mm
Depth	680mm	545mm
Floor area	0.90m <sup>2</sup>	
Gross volume	260L	
Net volume	154L	

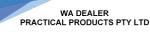
\* Height excludes castors, legs or optional worktop.



CABINET SPECIFICATIONS		
Doors	Solid stainless steel, self-closing doors (with key lock) - LH & RH hinged	
Internal door opening size	2 door openings: 570mm high x 365mm wide	
Shelves	Two levels of non-tip, adjustable tray slides and/or shelves per door	
Worktop (optional)	Optional 35mm stainless steel worktop with 65mm square edged fascia	
Weight	145 kg	
Electrical safety climate class	5	
Internal lighting	1 x 5W T8 LED tube (Ø26 x 360mm) - Door activated	
Electrical	230-240 Volts a.c. 50 Hz, 3.66 Amps	
Temperature range	-18°C to -21°C up to 40°C ambient	
GEMS class	5L1	
GEMS energy consumption	8.59 kWh/24h	
GEMS annual running cost	\$941 p.a. (@ \$0.30/kWh)	
Refrigeration system	Electronic controlled, side mounted, integral refrigeration unit	
Refrigerant	R452A / 750g	
Nominal capacity	385 Watts	
Insulation	60mm thick, high density cyclo-isopentane polyurethane foam	
Drainage	No plumbing required	

SKOPE Industries Limited reserve the right to alter specifications without notice. Copyright © 2008 SKOPE Industries Limited





PSS0185 Rev 3.3 Mar. 2021

PH: 08 9302 1299 51 Paramount Dr Wangara WA 6065 sales@practicalproducts.com.au www.practicalproducts.com.au

