# specifications



## **PG250HC-2**



Gen2 Pegasus Horizontal 1/1 INTEGRAL, 2 Door, Fridge

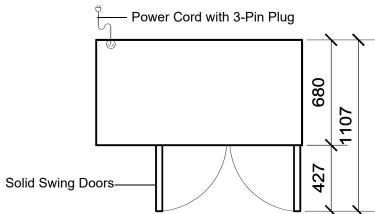


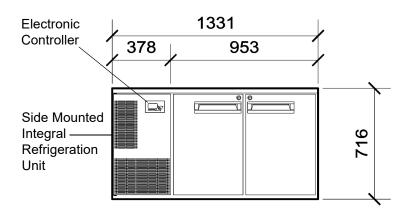


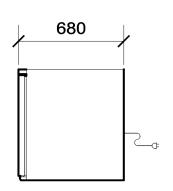
### CABINET DIMENSIONS External Internal Height 716mm\* 570mm Width 1331mm 833mm 680mm Depth 545mm $0.90m^{2}$ Floor area **Gross volume** 260L

154L

Net volume







### CABINET SPECIFICATIONS

**Doors** Solid stainless steel, self-closing doors (with key lock) - LH & RH hinged

Internal door opening size 2 door openings: 570mm high x 365mm wide

**Shelves** Two levels of non-tip, adjustable tray slides and/or shelves per door Worktop (optional) Optional 35mm stainless steel worktop with 65mm square edged fascia

Weight 130 kg Electrical safety climate class

Internal lighting 1 x 5W T8 LED tube (Ø26 x 360mm) - Door activated

**Electrical** 230-240 Volts a.c. 50 Hz, 2.46 Amps Temperature range +1°C to +4°C up to 40°C ambient

**GEMS class** 5M1

**GEMS** energy consumption 4.51 kWh/24h

**GEMS** annual running cost \$495 p.a. (@ \$0.30/kWh)

Refrigeration system Electronic controlled, side mounted, integral refrigeration unit

Refrigerant R134a / 450g

**Nominal capacity** 447 Watts @ -10°C SST

Insulation 60mm thick, high density cyclo-isopentane polyurethane foam

Drainage No plumbing required

SKOPE Industries Limited reserve the right to alter specifications without notice. Copyright © 2008 SKOPE Industries Limited





www.practicalproducts.com.au



PSS0177 Rev 3.1 Mar. 2021

<sup>\*</sup> Height excludes castors, legs or optional worktop.