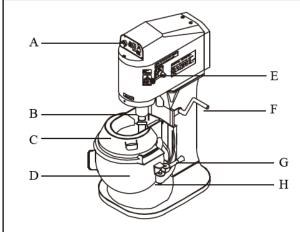
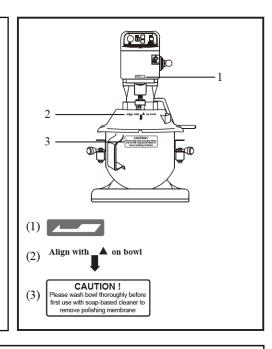
8L Planetary Mixer

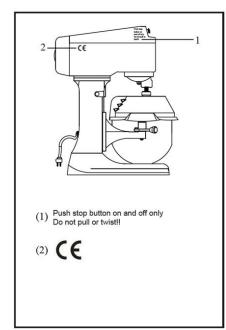
User Instructions

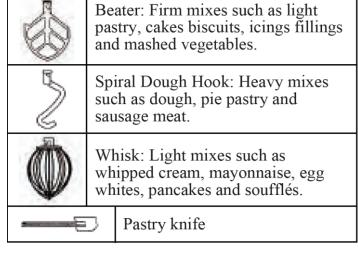


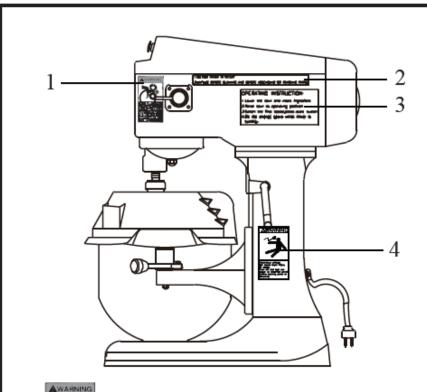
- (A) Control Panel
- (B) Planetary Shaft
- (C) Bowl Guard
- (D) Bowl

- (E) Gear Lever
- (F) Bowl Lift Handle
- (G) Bowl Weld Clip
- (H) Bowl Cradle









(1)

Moving parts can crush and cut.

Follow lockout procedure before servicing.

BEFORE

STOP MIXER ODO NOT IMMERSE IN WATER

CHANGING SPEED OUNPLUG BEFORE CLEANING AND BEFORE ASSEMBLING OR REMOVING PARTS

OPERATING INSTRUCTION:
1. Lower the bowl and insert ingredient
2. Raise bowl to operating position
3. Select the first speed, press start button
4. Do not change gears whilst mixer is turning



Hazardous voltage will cause sever injury or death. Turn off and lock out power at electrical panel before opening panel or servicing.